

Технически характеристики

Помпи потопяеми за фекални и отпадни води, частици до 50 мм

DOUBLE-CHANNEL





Domestic use







PERFORMANCE RANGE

- Flow rate up to **750 l/min** (45 m³/h)
- Head up to 15 m

APPLICATION LIMITS

- 5 m maximum immersion depth (with a sufficiently long power cable)
- Maximum liquid temperature +40 °C
- Passage of suspended solids up to Ø 50 mm
- Minimum immersion depth for continuous service: 300 mm

CONSTRUCTION AND SAFETY STANDARDS

The pumps are complete with:

- power cable
- float switch for single-phase versions

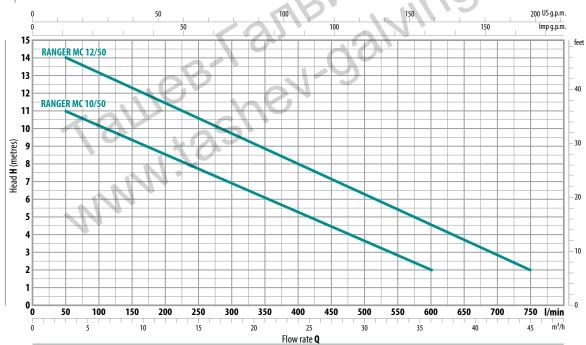
EN 60335-1 IEC 60335-1 CEI 61-150

EN 60034-1 IEC 60034-1



CHARACTERISTIC CURVES AND PERFORMANCE DATA

| 50 Hz | n= 2900 min⁻¹



MODEL POWER (P2)		m³/h	0	3	6	12	18	24	30	36	42	45		
Single-phase	Three-phase	kW	HP	l/min	0	50	100	200	300	400	500	600	700	750
RANGER MC 10/50M	RANGER MC 10/50	0.75	1		12	11	10	8.5	7	5	3.6	2		
RANGER MC 12/50M	RANGER MC 12/50	1.1	1.5	H metres	15	14	13	11.5	9.7	8	6.3	4.6	2.9	2



Технически характеристики

INSTALLATION AND USE

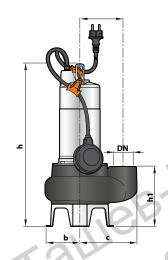
RANGER MC submersible pumps are suitable for draining dirty and filthy water in domestic and civil applications. They come equipped with a DOUBLE-CHANNEL stainless steel impeller and are capable of pumping liquids containing short fibred suspended solids up to \emptyset 50 mm.

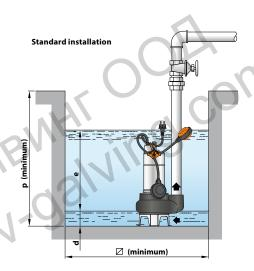
They are ideal for pumping sewage, waste water, surface water and water mixed with mud in locations such as blocks of flats and detached houses.

These pumps distinguish themselves for their reliability, which can be best appreciated under automatic operating conditions in fixed installations.

CONSTRUCTION CHAR	ACTERISTICS				
PUMP BODY	Cast iron with an Epoxy Electro Coating treatment, with threaded port in compliance with ISO 228/1				
IMPELLER	Precision cast stainless steel AISI 304 DOUBLE-CHANNEL type				
MOTOR SHAFT	Stainless steel AISI 431				
SHAFT WITH DOUBLE MECHANICAL SEAL	Motor side: Silicon carbide - Graphite - NBR				
SEPARATED BY AN OIL CHAMBER	Pump side: Silicon carbide - Silicon carbide - NBR				
POWER CABLE	H07 RN-F type 5 m for RANGER 10/50 10 m for RANGER 12/50 (with Schuko plug for single-phase versions only)				

DIMENSIONS AND WEIGHT





MODEL PORT		Passage DIMENSIONS mm						kg						
Single-phase	Three-phase	DN	of solids	a	b	С	h	h1	d	e	р	Ø	1~	3~
RANGER MC 10/50M	RANGER MC 10/50	2"	Ø 50 mm	115	95	155	431	164	60	variable	500	500	14.9	13.8
RANGER MC 12/50M	RANGER MC 12/50	2	20 111111	113	95	155	446	104	60	variable	300	300	16.5	15.5

ABSORPTION

MODEL	VOLTAGE						
Single-phase	230 V	240 V	110 V				
RANGER MC 10/50M	5.0 A	4.8 A	10.0 A				
RANGER MC 12/50M	8.2 A	7.9 A	-				

MODEL	VOLTAGE							
Three-phase	230 V	400 V	240 V	415 V				
RANGER MC 10/50	3.7 A	2.1 A	3.5 A	2.0 A				
RANGER MC 12/50	5.6 A	3.2 A	5.4 A	3.1 A				

PALLETIZATION

МС	GROUPAGE	CONTAINER		
Single-phase	Three-phase	n. pumps	n. pumps	
RANGER MC 10/50M	RANGER MC 10/50	54	72	
RANGER MC 12/50M	RANGER MC 12/50	54	72	